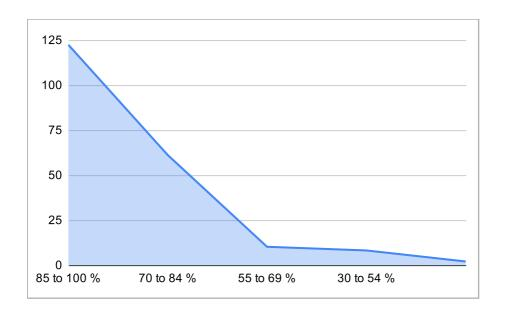
## ACHHRURAM MEMORIAL COLLEGE, JHALDA, PURULIA STUDENTS' FEEDBACK: 2020-21

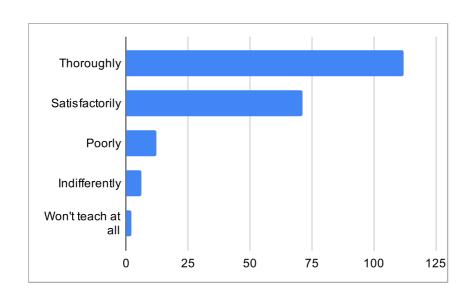
#### 1. How much of the syllabus was covered in the class?

85 to 100 %	70 to 84 %	55 to 69 %	30 to 54 %	Below 30 %	Total
122	61	10	8	2	204



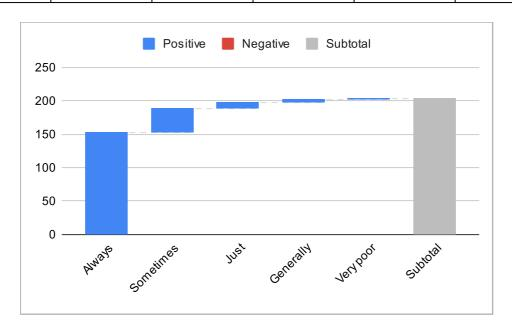
#### 2. How well did the teachers prepare for the classes?

Thoroughly	Satisfactorily	Poorly	Indifferently	Won't teach at all	Total
112	71	12	6	2	204



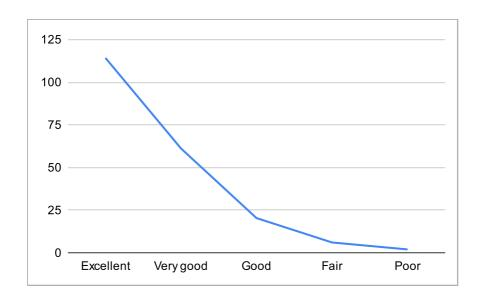
#### 3. How well were the teachers able to communicate?

Always effective	Sometimes effective	Just satisfactorily	Generally ineffective	Very poor communication	Total
153	37	8	4	2	204



#### 4. The teacher's approach to teaching can best be described as-

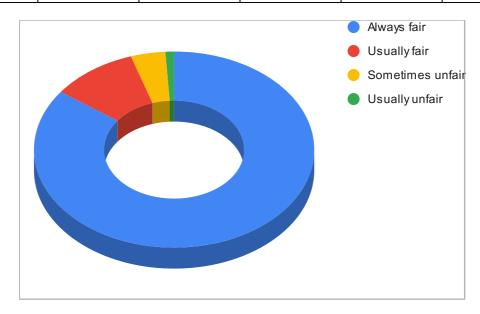
Excellent	Very good	Good	Fair	Poor	Total
114	61	20	6	2	204



#### 5. Fairness of the internal evaluation process by the teachers-

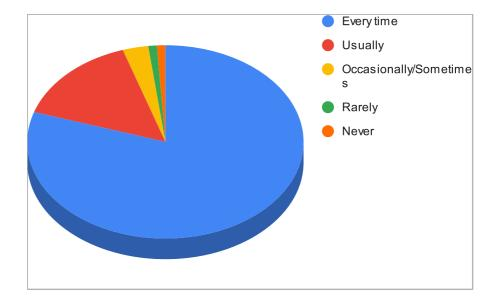
Always fair	Usually fair	Sometimes	Usually unfair	Unfair	Total
		unfair			





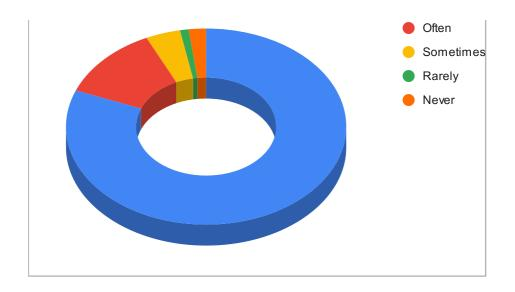
#### 6. Was your performance in assignments discussed with you?

Every time	Usually	Occasionally/So metimes	Rarely	Never	Total
163	31	6	2	2	204



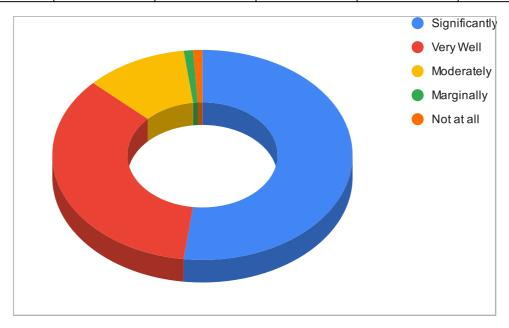
## 7. The institute takes active interest in promoting internship, student exchange, field visit opportunities for students.

Regularly	Often	Sometimes	Rarely	Never	Total
165	24	8	2	4	204



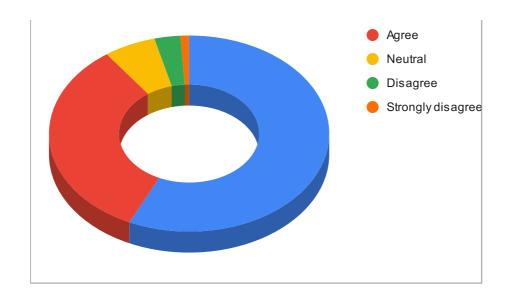
8. The teaching and mentoring process in your institution facilitates you in cognitive, social and emotional growth.

Significantly	Very Well	Moderately	Marginally	Not at all	Total
106	71	22	2	2	204



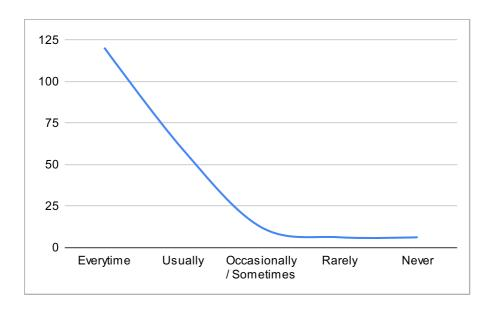
9. The institution provides multiple opportunities to learn and grow.

Strongly Agree	Agree	Neutral	Disagree	Strongly disagree	Total
116	67	12	6	2	204



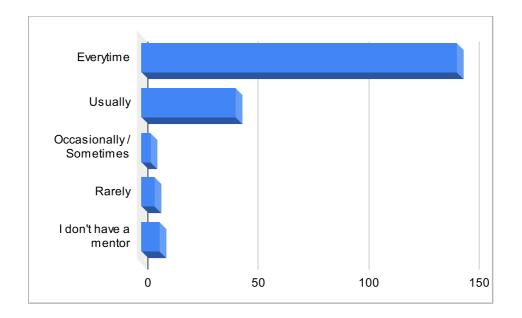
## 10. Teachers inform you about your expected competencies, course outcomes and programme outcomes.

Everytime	Usually	Occasionally / Sometimes	Rarely	Never	Total
120	59	12	6	6	204



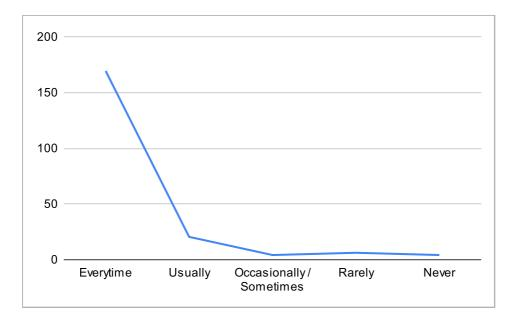
#### 11. Your mentor does a necessary follow-up with an assigned task to you.

Everytime	Usually	Occasionally / Sometimes	· · ·	I don't have a mentor	Total
143	43	4	6	8	204



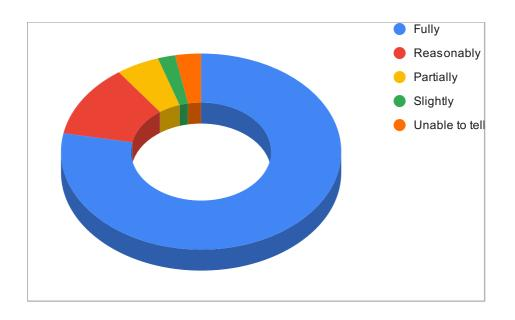
#### 12. The teachers illustrate the concepts through examples and applications.

Everytime	Usually	Occasionally / Sometimes	Rarely	Never	Total
169	20	4	6	4	204



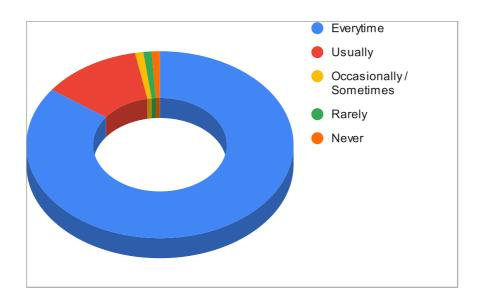
#### 13. The teachers identify your strengths and encourage you with providing right level of challenges.

Fully	Reasonably	Partially	Slightly	Unable to tell	Total
159	24	10	4	6	204



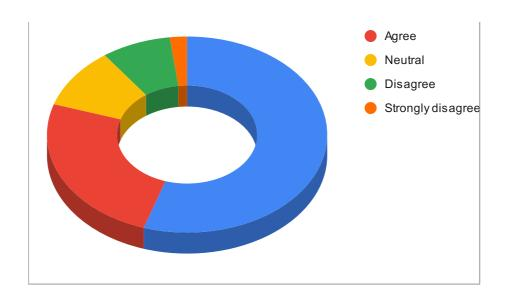
14. Teachers are able to identify your weaknesses and help you to overcome them.

	Everytime	Usually	Occasionally / Sometimes	Rarely	Never	Total
ſ	173	24	2	2	2	204



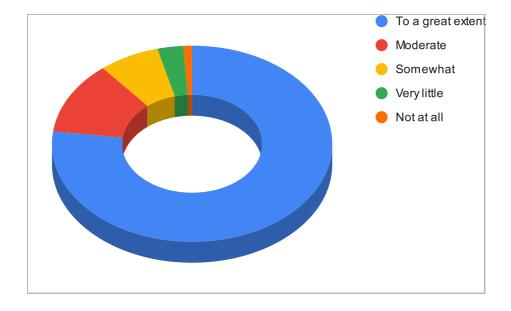
15. The institution makes effort to engage students in the monitoring, review and continuous quality improvement of the teaching learning process.

Strongly Agree	Agree	Neutral	Disagree	Strongly disagree	Total
112	51	20	16	4	204



16. The institute/ teachers use student centric methods, such as experiential learning, participative learning and problem solving methodologies for enhancing learning experiences.

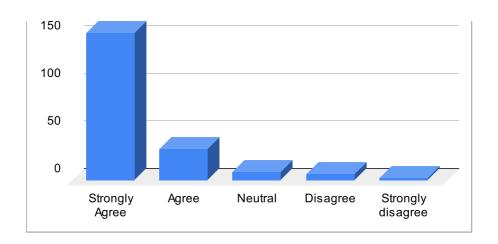
To a great extent	Moderate	Somewhat	Very little	Not at all	Total
157	24	14	6	2	204



17. Teachers encourage you to participate in extracurricular activities.

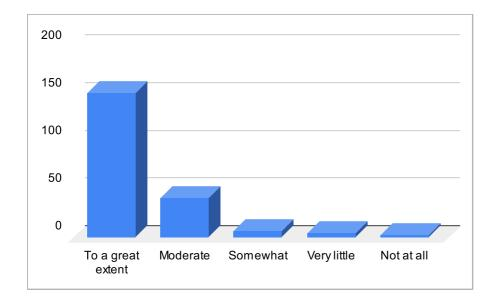
Strongly Agree	Agree	Neutral	Disagree	Strongly disagree	Total
155	33	8	6	2	204





18. Efforts are made by the institute/ teachers to inculcate soft skills, life skills and employability skills to make you ready for the world of work.

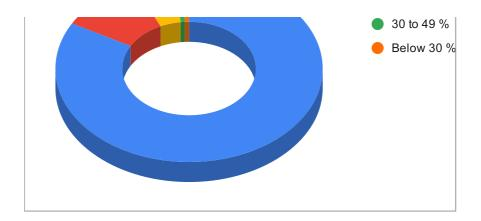
To a great extent	Moderate	Somewhat	Very little	Not at all	Total
151	41	6	4	2	204



19. What percentage of teachers use ICT tools such as LCD projector, Multimedia, etc. while teaching.

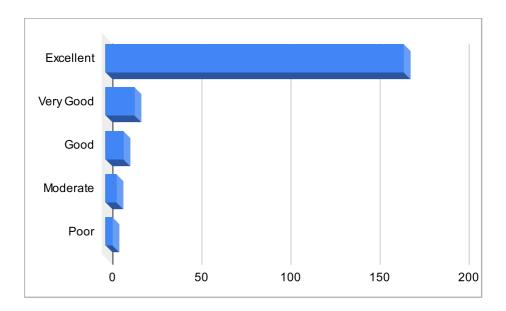
Above 90 %	70 to 89 %	50 to 69 %	30 to 49 %	Below 30 %	Total
169	20	10	2	2	204





#### 20. How do you grade the Library Facilities?

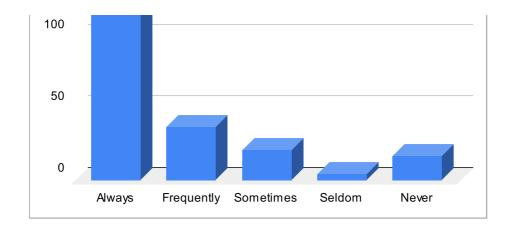
Excellent	Very Good	Good	Moderate	Poor	Total
167	16	10	6	4	204



#### 21. Do you use e-library facilities?

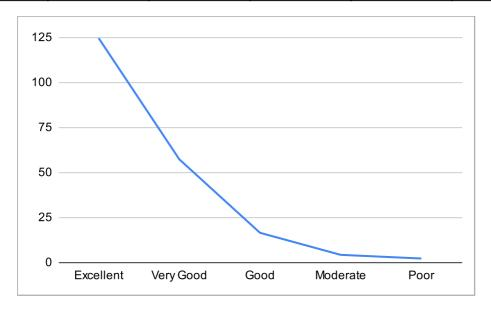
Always	Frequently	Sometimes	Seldom	Never	Total
126	37	20	4	16	204





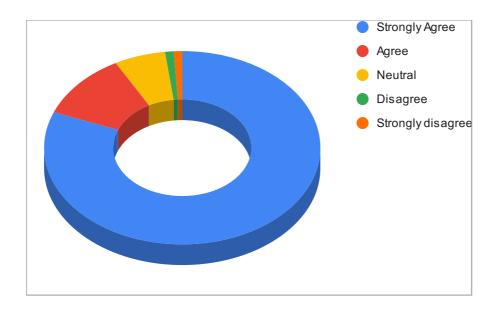
#### 22. How do you grade the sports facilities available in the college?

Excellent	Very Good	Good	Moderate	Poor	Total
124	57	16	4	2	204



#### 23. The overall quality of teaching-learning process in your institute is very good.

Strongly Agree	Agree	Neutral	Disagree	Strongly disagree	Total
165	22	12	2	2	204

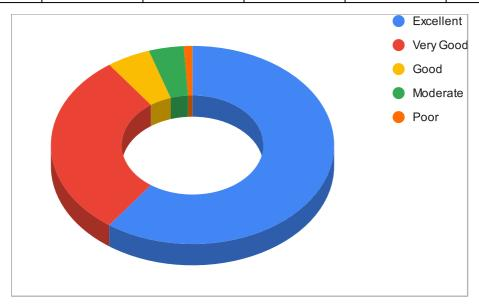


## ACHHRURAM MEMORIAL COLLEGE, JHALDA, PURULIA

Feedback Form for Parents: 2020-21

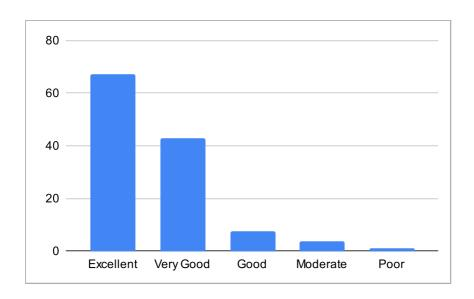
#### 1. Admission System in the college:

Excellent	Very Good	Good	Moderate	Poor	Total
73	37	6	5	1	122



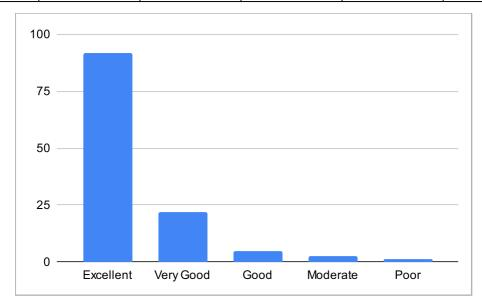
#### 2. Ease of using admission software:

Excellent	Very Good	Good	Moderate	Poor	Total
67	43	7	4	1	122



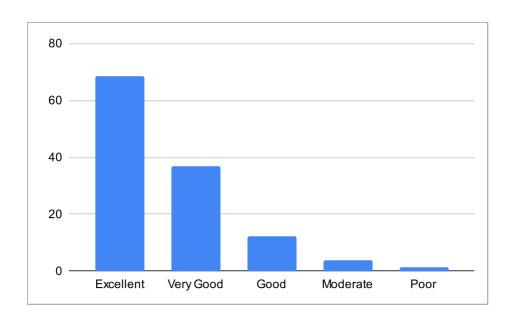
## 3. College Infrastructure and Buildings:

Excellent	Very Good	Good	Moderate	Poor	Total	
92	22	5	2	1	122	



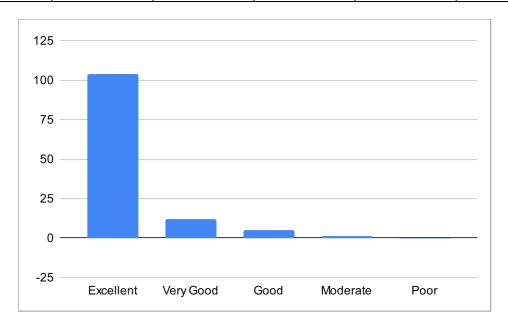
#### 4. College Toilets and Sanitization Facility:

Excellent	Very Good	Good	Moderate	Poor	Total	
69	37	12	4	1	122	



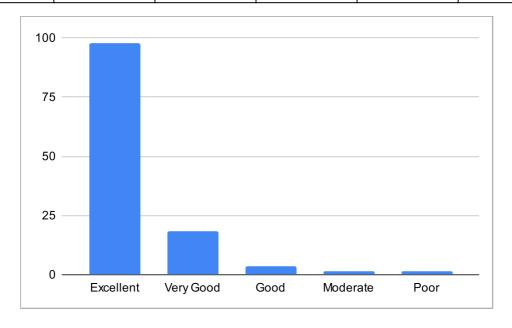
#### 5. Laboratory Facilities in the college:

Excellent	Very Good	Good	Moderate	Poor	Total
104	12	5	1	0	122



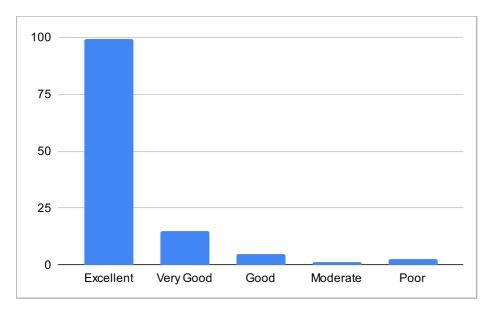
#### 6. Library Facility in the college:

Excellent	Very Good	Good	Moderate	Poor	Total
98	18	4	1	1	122



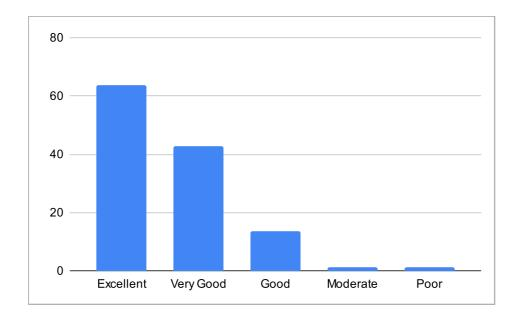
## 7. Academic Environment in the college:

Excellent	Very Good	Good	Moderate	Poor	Total
99	15	5	1	2	122



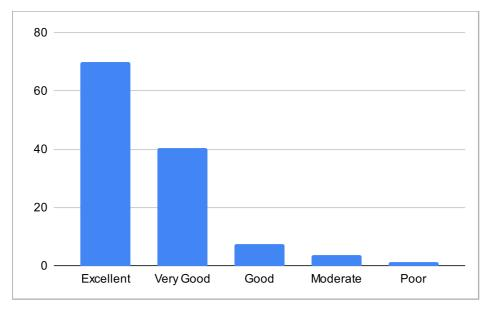
## 8. Ease of using College office:

Excellent	Very Good	Good	Moderate	Poor	Total
64	43	13	1	1	122



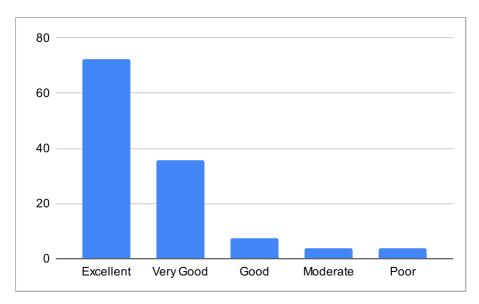
## 9. Canteen Facility in the college:

Excellent	Very Good	Good	Moderate	Poor	Total
70	40	7	4	1	122



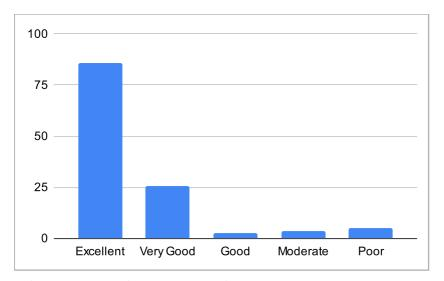
10. Other facilities (NSS, NCC, Gymnasium etc.) provided by the college:

Excellent	Very Good	Good	Moderate	Poor	Total
72	35	7	4	4	122



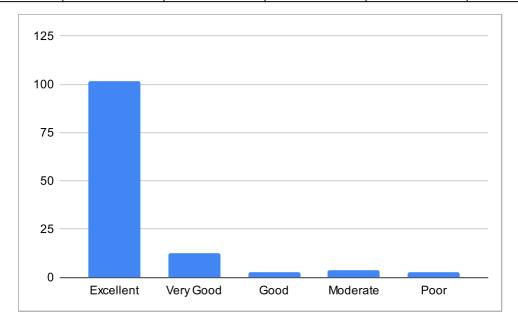
#### 11. Sports and Cultural activities:

I	Excellent	Very Good	Good	Moderate	Poor	Total
	86	26	2	4	5	122



#### 12. Student's Counselling and Guidance by the College:

Excellent	Very Good	Good	Moderate	Poor	Total
102	12	2	4	2	122



#### 13. Use of ICT/Computer Facility in the college:

Excellent	Very Good	Good	Moderate	Poor	Total
95	15	6	2	4	122



#### 14. Internet facility in the college:

Excellent	Very Good	Good	Moderate	Poor	Total
104	15	1	1	1	122



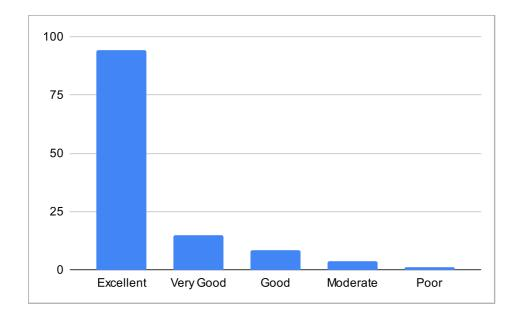
#### 15. Timelines of conducting lectures, practical, and related activities:

Excellent	Very Good	Good	Moderate	Poor	Total
67	31	12	10	2	122



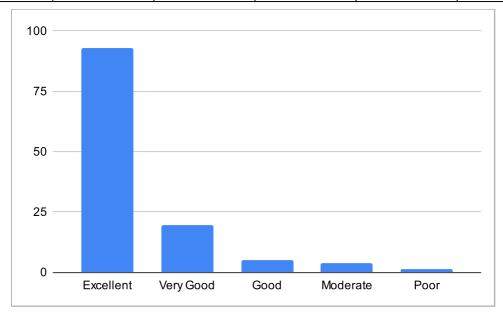
## 16. Examination system in the college:

Excellent	Very Good	Good	Moderate	Poor	Total
94	15	9	4	1	122



## 17. Job Placement facility from the college:

Excellent	Very Good	Good	Moderate	Poor	Total
93	20	5	4	1	122

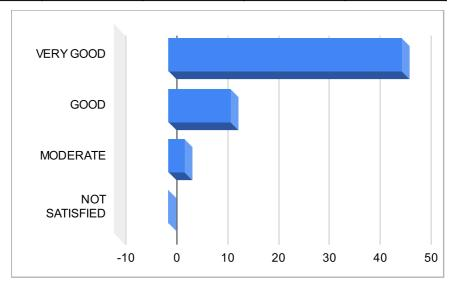


# ACHHRURAM MEMORIAL COLLEGE, JHALDA, PURULIA ALUMNI FEEDBACK DATA

YEAR: 2020-21

#### Q1. What is your assessment of the teaching-learning of the college when you were a student?

VERY GOOD	GOOD	MODERATE	NOT SATISFIED	TOTAL
46	12	3	0	61



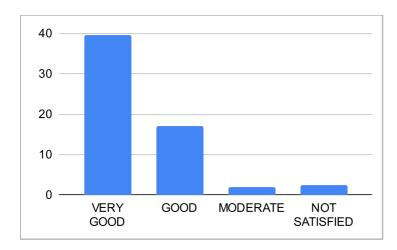
#### Q2. What is your opinion about the library facilities?

VERY GOOD	GOOD	MODERATE	NOT SATISFIED	TOTAL
43	15	2	1	61



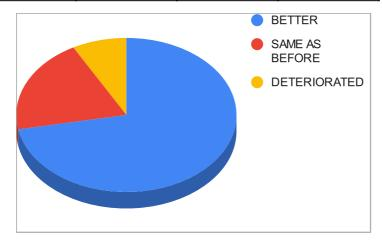
#### Q3. What is your opinion about the sports facilities?

VERY GOOD	GOOD	MODERATE	NOT SATISFIED	TOTAL
40	17	2	2	61



#### Q4. How would you assess the development of the college since you passed out?

BETTER	SAME AS BEFORE	DETERIORATED	TOTAL
44	12	5	61



## Q5. How would you rate the college?

EXCELLENT	VERY GOOD	GOOD	NOT SATISFIED	TOTAL
37	21	2	1	61

